香港電燈有限公司 The Hongkong Electric Co., Ltd.



# Lamma Power Station Extension Construction Phase Monthly Environmental Monitoring & Audit Report

December 2024



# ENVIRONMENTAL IMPACT ASSESSMENT (EIA) ORDINANCE, CAP. 499

#### ENVIRONMENTAL PERMIT NO. EP-071/2000/D

# LAMMA POWER STATION EXTENSION ENVIRONMENTAL MONITORING & AUDIT PROGRAMME AT CONSTRUCTION PHASE

Report Title	Lamma Power Station Extension – Unit L13  Monthly EM&A Report  (December 2024)			
Date	14 January 2025			
Certified by	Alex			
	(Mr. CHAN Hon Yeung, Environmental Team Leader)			
Verified by _	Mr. Y. W. Fung (AECOM Asia Company Limited, Independent Environmental Checker)			

# TABLE OF CONTENT

# **EXECUTIVE SUMMARY**

1.	INTRODUCTION	1
1.1 1.2	Background Project Organisation	1 1
1.3 1.4	Construction Works undertaken during the Reporting Month Summary of EM&A Requirements	1 2
2.	AIR QUALITY	4
2.1 2.2 2.3	Monitoring Requirements Monitoring Locations Monitoring Equipment	4 4 4
2.4 2.5 2.6	Monitoring Parameters, Frequency and Duration Monitoring Procedures and Calibration Details Results and Observations	4 5 6
3.	NOISE	8
3.1 3.2 3.3 3.4 3.5 3.6	Monitoring Requirements Monitoring Locations Monitoring Equipment Monitoring Parameters, Frequency and Duration Monitoring Procedures and Calibration Details Results and Observations	8 8 8 8 9 9
4.	ENVIRONMENTAL AUDIT	11
4.1 4.2 4.3 4.4 4.5 4.6 4.7 4.8	Review of Environmental Monitoring Procedures Assessment of Environmental Monitoring Results Waste Management Site Environmental Audit Status of Environmental Licensing and Permitting Implementation Status of Environmental Mitigation Measures Implementation Status of Event/Action Plans Implementation Status of Environmental Complaint Handling Procedures	11 11 11 12 12 12 12 12
5.	FUTURE KEY ISSUES	14
5.1 5.2 5.3	Key Issues for the Coming Month Monitoring Schedules for the Next 3 Months Construction Program for the Next 3 Months	14 14 14
6.	CONCLUSION	15

# LIST OF TABLES

Table 1.1	Construction Activities and Their Corresponding Environmental Mitigation Measures
Table 2.1	Air Quality Monitoring Locations
Table 2.2	Air Quality Monitoring Equipment
Table 2.3	Air Quality Monitoring Parameter, Duration and Frequency
Table 3.1	Noise Monitoring Equipment
Table 3.2	Noise Monitoring Duration and Parameter
Table 4.1	Summary of AL Level Exceedances on Monitoring Parameters
Table 4.2	Estimated Amounts of Waste in December 2024
Table 4.3	Summary of Environmental Licensing and Permit Status
Table 4.4	Environmental Complaints Received in December 2024
Table 4.5	Outstanding Environmental Complaints Carried Over

# LIST OF FIGURES

Figure 1.1	Layout of Work Site
Figure 2.1	Location of Air Quality Monitoring Stations
Figure 3.1	Location of Noise Monitoring Stations

# **APPENDICES**

Appendix A	Organization Chart
Appendix B	Action and Limit Levels for Air Quality and Noise
Appendix C	Environmental Monitoring Schedule
Appendix D	Air Quality Monitoring Results for December 2024
Appendix E	Noise Monitoring Results for December 2024
Appendix F	The QA/QC Procedures and Results
Appendix G	Event/Action Plans
Appendix H	Site Audit Summary
Appendix I	Summary of EMIS
Appendix J	Tentative Construction Programme
Appendix K	Monthly Waste Flow Table for December 2024

#### **EXECUTIVE SUMMARY**

This is the 176<sup>th</sup> monthly Environmental Monitoring and Audit (EM&A) report for the Project "Construction of Lamma Power Station Extension" prepared by the Environmental Team (ET). This report presents the results of impact monitoring on air quality and noise for the said project in December 2024.

The reclamation and submarine pipeline works were completed with the first gas-fired combined cycle unit (viz. Unit L9) commissioned in October 2006, working currently on base load operation. To cope with the scheduled retirement of the existing units at Lamma Power Station, the second gas-fired combined cycle unit (viz. Unit L10) L10 was commissioned for reliable operation in February 2020.

In September 2016, the Government approved HK Electric to construct the third combined cycle gasfired generating unit (Unit L11) to implement the 2020 Fuel Mix Target. L11 was commissioned for reliable operation effective in May 2022.

With the Government's approval to build the fourth combined cycle gas-fired generating unit (L12) in July 2018, the associated construction work commenced in April 2019. L12 was commissioned for reliable operation effective on 31/3/2024. The operational EM&A work for L9, L10, L11 and L12 is recorded in the separate monthly EM&A report for the Project "Operation of Lamma Power Station Extension".

With the Government's approval to build the fifth combined cycle gas-fired generating unit (L13) in November 2023, the associated construction work commenced in end January 2024.

Air and noise monitoring were performed. The results were checked against the established Action/Limit (AL) levels. An on-site audit was conducted once per week. The implementation status of the environmental mitigation measures, Event/Action Plan and environmental complaint handling procedures were also checked.

#### **Construction Activities Undertaken**

Construction activities for Lamma Extension during the reporting month are tabulated as follows:

Item	Construction Activities
Unit L13 Foundation Works	Bored pile work

#### **Environmental Monitoring Works**

All monitoring work at designated stations was performed as scheduled satisfactorily.

Air Quality

No exceedance of Action/Limit levels on 1-hour TSP and 24-hour TSP for air quality was recorded in the month.

Noise

No exceedance of Action and Limit levels for noise arising from the construction of Lamma Extension was recorded in the month.

#### **Site Environmental Audit**

Site audits were carried out on a weekly basis to monitor environmental issues on the construction site. The site conditions were generally satisfactory.

#### **Environmental Licensing and Permitting**

Description	Permit No.	Valid Period		Issued To	Date of
		From	To		Issuance
Varied Environmental	EP-071/2000/D	28/09/20	-	HK Electric	28/09/20
Permit					
Construction Noise	GW-RS1025-24	15/11/24	11/05/25	Contractor	07/11/24
Permit					
WPCO Discharge	WT10002799-2024	17/05/24	31/05/29	Contractor	17/05/24
Licence					
Waste Disposal	Account No.:	09/01/24	-	Contractor	09/01/24
Billing Account	7049726				

#### **Implementation Status of Environmental Mitigation Measures**

Environmental mitigation measures for the construction activities as recommended in the EM&A manual were implemented in the reporting month.

#### **Environmental Complaints**

No complaint in relation to the environmental impact of the construction activities was received in the reporting month.

#### **Future Key Issues**

The future key issues to be considered in the coming month are as follows:

#### Unit L13 Foundation Works

- to continue monitoring the noise level during construction and to ensure compliance with the CNP's already obtained;
- to continue executing the preventive measures for avoiding noise exceedance and keep monitoring/reviewing the performance;
- to monitor and review the sufficiency of the dust suppression measures provided and increase the resources accordingly if necessary;
- to treat wastewater in sedimentation pit and tanks for reuse on water spraying and to ensure compliance with the WPCO discharge licence already obtained.

#### **Concluding Remarks**

The environmental performance of the project was generally satisfactory.

#### 1. INTRODUCTION

#### 1.1 Background

The Environmental Team (hereinafter called the "ET") was formed within the Hongkong Electric Co. Ltd (HEC) to undertake Environmental Monitoring and Audit for "Construction of Lamma Power Station Extension" (hereinafter called the "Project"). Under the requirements of Section 6 of Environmental Permit EP-071/2000/D, an EM&A programme for impact environmental monitoring set out in the EM&A Manual (Construction Phase) is required to be implemented. In accordance with the EM&A Manual, environmental monitoring of air quality, noise and water quality and regular environmental audits are required for the Project. With the completion of reclamation and submarine pipeline works, no further marine water quality monitoring would be required.

The Project involves the construction of a gas-fired power station employing combined cycled gas turbine technology, forming an extension to the existing Lamma Power Station. The key elements of the Project including the construction activities associated with the transmission system and submarine gas pipeline are outlined as follows.

- dredging and reclamation to form approximately 22 hectares of usable area;
- construction of six 300MW class gas-fired combined cycle units;
- construction of a gas receiving station;
- construction of a transmission system linking the Lamma Extension to load centres on Hong Kong Island;
- laying of a gas pipeline for the supply of natural gas to the new power station

This report summarizes the environmental monitoring and audit work for the Project for the month of December 2024.

### 1.2 Project Organisation

An Environmental Management Committee (EMC) has been set up in HEC to oversee the Project. The management structure includes the following:

- Environmental Protection Department (The Authority);
- Environmental Manager (The Chairman of the Environmental Management Committee);
- Engineer:
- Independent Environmental Checker (IEC);
- Environmental Team (ET);
- Contractor.

The project organisation chart for the construction EM&A programme is shown in Appendix A.

#### 1.3 Construction Works undertaken during the Reporting Month

Construction activities for Unit L13 foundation works were bored pile work. Layout plan for construction site is shown in Figure 1.1.

The main construction activities carried out during the reporting month and the corresponding environmental mitigation measures are summarized in Table 1.1. The implementation of major mitigation measures in the month is provided in Appendix I.

Table 1.1 Construction Activities and Their Corresponding Environmental Mitigation Measures

Item	Construction Activities	Environmental Mitigation Measures	
Unit L13	3 Foundation Works		
1.	Bored Pile Work	<ul> <li>Air</li> <li>Dust suppression in the main haul road.</li> <li>Using ULSD for PMEs.</li> <li>Cover dusty stockpile with tarpaulin and water spraying.</li> <li>Wheel-washing was installed in site</li> </ul>	
		Noise  - General noise mitigation measure employed at all work sites throughout the construction phase.  - Following all requirement of Construction Noise Permit issued by EPD  Wastewater	
		<ul> <li>Wastewater should be pumped to the sedimentation ponds for desilting process. After that, wastewater will be re-used for construction activities or pumped for storage.</li> <li>All wastewater will be treated before discharge to fulfill the requirement of wastewater discharge licence.</li> </ul>	
		Waste Management	
		<ul> <li>Waste Management Plan submitted and implemented</li> <li>Construction waste will be store in the proposed storage area for recycled or disposal</li> </ul>	

#### 1.4 Summary of EM&A Requirements

The detailed EM&A monitoring work for air quality and noise are described in Sections 2 and 3 respectively. Regular environmental site audits for air quality, noise, water quality and waste management were carried out.

The following environmental audits are summarized in Section 4 of this report:

- Environmental monitoring results;
- Waste Management Records;
- Weekly site audit results;
- The status of environmental licensing and permits for the Project;
- The implementation status of environmental protection and pollution control/ mitigation measures.

Future key issues will be reported in Section 5 of this report.

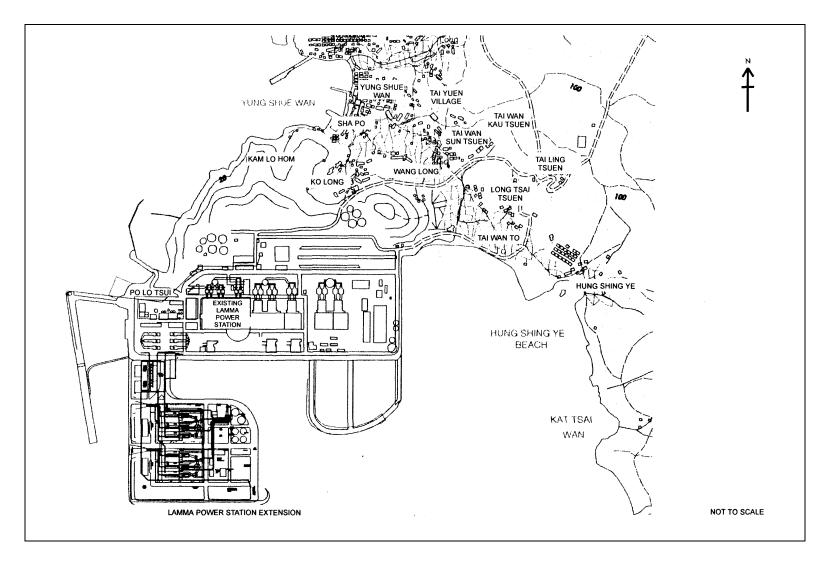


Figure 1.1 Layout of Work Site

#### 2. AIR QUALITY

#### 2.1 Monitoring Requirements

1-hour and 24-hour TSP monitoring at agreed frequencies were conducted to monitor air quality. The impact monitoring data were checked against the Action/Limit Levels as determined in the Baseline Monitoring Report (Construction Phase). Appendix B shows the established Action/Limit Levels for Air Quality.

#### 2.2 Monitoring Locations

Three dust monitoring locations were selected for 1-hour TSP sampling (AM1, AM2 & AM3) while four monitoring locations were selected for 24-hour TSP sampling (AM1, AM2, AM3 and AM4). Table 2.1 tabulates the monitoring stations. The locations of the monitoring stations are shown in Figure 2.1.

Table 2.1 Air Quality Monitoring Locations

Location I.D.	Description
AM1	Reservoir
AM2	East Gate
AM3	Ash Lagoon
AM4	Tai Yuen Village

#### 2.3 Monitoring Equipment

It is agreed with EPD that continuous 24-hour TSP air quality monitoring would be performed using TEOM continuous dust monitor and the MINIVOL Portable Sampler at AM1,2&3 and AM4 respectively. TEOM continuous dust monitors were used to carry out 1-hour TSP monitoring at AM1, AM2 and AM3. Table 2.2 summarises the equipment used in dust monitoring.

Table 2.2 Air Quality Monitoring Equipment

Equipment	Model and Make	
24-hour sampling:		
Continuous TSP Dust Meter	TEOM continuous dust monitor Thermo Scientific	
MINIVOL Portable Sampler	AIRMETRICS	
1-hour sampling: Continuous TSP Dust Meter	TEOM continuous dust monitor Thermo Scientific	

#### 2.4 Monitoring Parameters, Frequency and Duration

Table 2.3 summarises the monitoring parameters, duration and frequency of air quality monitoring. The monitoring schedule for the reporting month is shown in Appendix C.

Table 2.3 Air Quality Monitoring Parameter, Duration and Frequency

Monitoring Stations	Parameter	Duration	Frequency
AM1	1-hour TSP	1	3 hourly samples every 6 days
Alvii	24-hour TSP	24	Once every 6 days
AM2	1-hour TSP	1	3 hourly samples every 6 days
Alviz	24-hour TSP	24	Once every 6 days
AM2	1-hour TSP	1	3 hourly samples every 6 days
AM3	24-hour TSP	24	Once every 6 days
AM4	24-hour TSP	24	Once every 6 days

#### 2.5 Monitoring Procedures and Calibration Details

MINIVOL (24- hour TSP Monitoring):

#### Preparation of Filter Papers

- Visual inspection of filter papers was carried out to ensure that there were no pinholes, tears and creases;
- The filter papers were then labeled before sampling.
- The filter papers were equilibrated at room temperature and relative humidity < 50% for at least 24 hours before weighing.

#### Field Monitoring

- During collection of the sampled filter paper, the information on the elapse timer was logged. Site observations around the monitoring stations, which might have affected the monitoring results, were also recorded. Major pollution sources, if any, would be identified and reported.
- The post-sampling filter papers were removed carefully from the filter holder and folded to avoid loss of fibres or dust particles from the filter papers;
- The filter holder and its surrounding were cleaned;
- A pre-weighed blank filter paper for the next sampling was put in place and aligned carefully. The filter holder was then tightened firmly to avoid leakage;
- The programmable timer was set for the next 24 hrs sampling period;
- The post-sampling filter papers were equilibrated at room temperature and relative humidity < 50% for at least 24 hours before weighing.

#### TEOM continuous dust monitor (24- hour TSP and 1- hour TSP Monitoring):

- The following parameters of the TEOM model dust meters are regularly checked to ensure proper functionality:
  - Operation Mode:
  - o Frequency of the tapered element;
  - o Main flow;
  - o Bypass flow.

#### Maintenance & Calibration

• The monitoring equipment and their accessories are maintained in good working conditions.

• Monitoring equipment is calibrated at monthly intervals. Calibration details are shown in Appendix F.

#### 2.6 Results and Observations

All dust monitoring works were conducted on schedule. All monitoring data and graphical presentation of the monitoring results are provided in Appendix D. Key findings and observations are provided below:

1-hour TSP

No exceedance of 1-hour TSP Action/Limit Level was recorded in the month.

24-hour TSP

No exceedance of 24-hour TSP Action/Limit Level was recorded in the month.

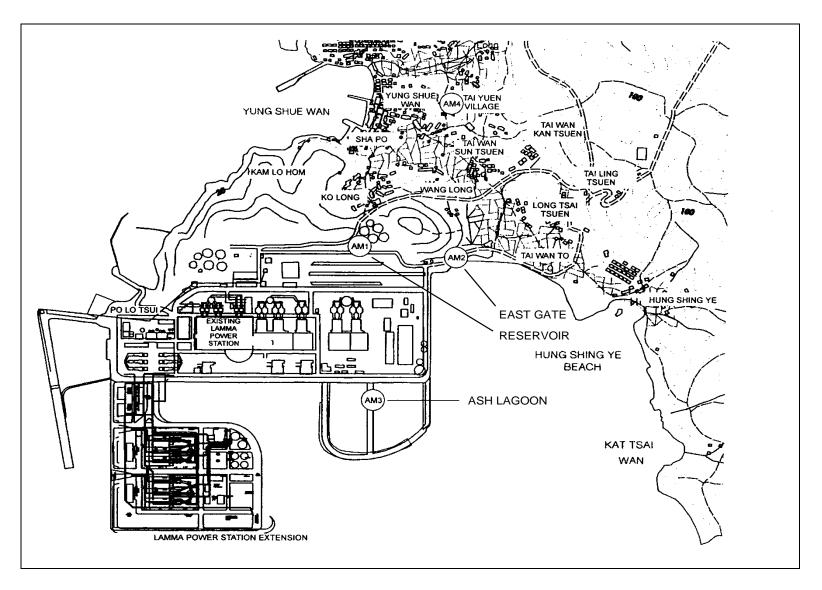


Figure 2.1 Location of Air Quality Monitoring Stations

#### 3. NOISE

#### 3.1 Monitoring Requirements

Continuous noise alarm monitoring at Ash Lagoon/Ching Lam were carried out to calculate the noise contributed by the construction activities at the two critical NSR's, viz. Long Tsai Tsuen/Hung Shing Ye and the school within the village of Tai Wan San Tsuen. The impact monitoring data for construction noise were checked against the limit levels specified in the EM&A Manual. With the availability of the construction noise permits, impact monitoring for the construction work during the restricted hours was also carried out. Section 3 presents the details of the construction noise permits.

The impact noise monitoring data were checked against the limit levels specified in the EM&A Manual. Appendix B shows the established Action/Limit Levels for noise.

#### 3.2 Monitoring Locations

In accordance with the EM&A manual, the identified noise monitoring locations of Ash Lagoon and Ching Lam are shown in Figure 3.1.

#### 3.3 Monitoring Equipment

The sound level meters used for noise monitoring complied with International Electrotechnical Commission Publications 651:1979 (Type 1) and 804:1985 (Type 1). The noise monitoring equipment used is shown in Table 3.1.

Table 3.1 Noise Monitoring Equipment

Equipment	Model
Sound level meters	B&K 2250
Sound level calibrator	B&K 4231

#### 3.4 Monitoring Parameters, Frequency and Duration

Continuous alarm monitoring was carried out at Ash Lagoon and Ching Lam. The measurement duration and parameter of noise monitoring were presented in Table 3.2 as follows:

Table 3.2 Noise Monitoring Duration and Parameter

Location	Time Period	Frequency	Parameter	ı

	Day-time: 0700-1900 hrs on normal weekdays	Day-time: 30 minutes	30-min L <sub>Aeq</sub>
Ash Lagoon Ching Lam	Evening-time & holidays: 0700-2300 hrs on holidays; and 1900-2300 hrs on all other days	Evening-time & holidays: 5 minutes	5-min L <sub>Aeq</sub>
	Night-time: 2300-0700 hrs of next day	Night-time: 5 minutes	5-min L <sub>Aeq</sub>

#### 3.5 Monitoring Procedures and Calibration Details

Monitoring Procedures

Continuous Noise Monitoring for Lamma Extension Construction

The measured noise levels (MNL's) were collected at the noise alarm monitoring stations at Ash Lagoon and Ching Lam. The notional background noise levels (viz. baseline noise data at Ash Lagoon and Ching Lam) were applied to correct the corresponding MNL's in 30-min/5-min L<sub>Aeq</sub>.

A wind speed sensor was installed at Station Building Rooftop. The wind speed signal was used to determine whether the data from Ash Lagoon and Ching Lam noise alarm monitoring stations were affected. The instantaneous data was discarded in case the instantaneous wind speed exceeded 10 m/s. The 30-min/5-min  $L_{\text{Aeq}}$  was considered valid only if the amount of valid data was equal to or above 70%.

#### **Equipment Calibration**

The sound level meters and calibrators were verified by the manufacturer or accredited laboratory. With the endorsement of the Independent Environmental Checker, the enhancement of calibration of sound level meter at the noise monitoring stations was implemented. The monthly manual on-site calibration using sound level calibrator was replaced by the daily auto charge injection calibration function of the sound level meter. For additional quality assurance, manual on-site calibration would still be conducted for the noise monitoring stations once every 6 months. The manual on-site calibrations for Ash Lagoon and Ching Lam noise monitoring stations were both carried out in August 2024. The next calibrations for the two corresponding noise monitoring stations were both scheduled in February 2025.

#### 3.6 Results and Observations

Continuous noise monitoring was conducted at the two monitoring stations at Ash Lagoon and Ching Lam.

All monitoring results and their graphical presentations are provided in Appendix E. No exceedance of noise Action/Limit Level was recorded in the month.

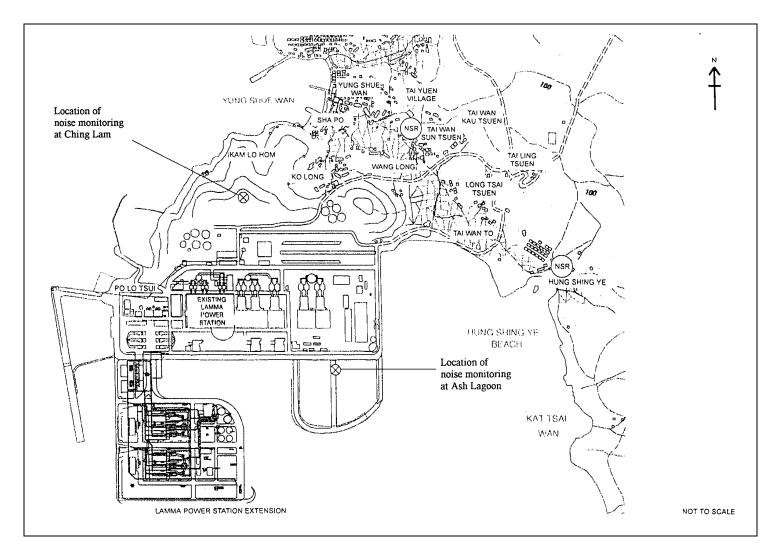


Figure 3.1 Location of Noise Monitoring Stations

#### 4. ENVIRONMENTAL AUDIT

#### 4.1 Review of Environmental Monitoring Procedures

The environmental monitoring procedures were regularly reviewed by the Environmental Team. No modification to the existing monitoring procedures was recommended.

#### 4.2 Assessment of Environmental Monitoring Results

Monitoring results for Air Quality and Noise

The environmental monitoring results for Air Quality and Noise in the reporting month presented in Sections 2 and 3 respectively are summarized in Table 4.1.

Table 4.1 Summary of AL Level Exceedances on Monitoring Parameters

Item	Parameter Monitored	Monitoring Period	No. of Exceedances In		Event/Action Plan Implementation Status
			Action Level	Limit Level	and Results
Air					
1	Ambient TSP (24-hour)	01/12/2024- 31/12/2024	0	0	
2	Ambient TSP (1-hour)	01/12/2024- 31/12/2024	0	0	
Noise					
1	Noise level at the critical NSR's predicted by the noise alarm monitoring system	01/12/2024- 31/12/2024	0	0	

#### 4.3 Waste Management

Wastes generated from this Project include inert construction and demolition (C&D) materials and non-inert C&D materials. Inert C&D materials comprise excavated materials and broken concrete. Non-inert C&D materials comprise general refuse, metals and paper/ cardboard packaging, plastics, chemical waste, etc.

Inert C&D material and non-inert C&D material disposed of in December 2024 are shown in Table 4.2.

Table 4.2 Estimated Amounts of Waste in December 2024

	N	on-inert C&D Materia	ls
Total Inert C&D Waste Materials	C&D Materials Recycled	C&D Waste Disposed of at Landfill	Chemical Waste

5411.28 Tonnes	0 Tonnes	0 Tonnes	0 Tonnes
----------------	----------	----------	----------

The monthly waste flow tables prepared by the contractors are attached in Appendix K

#### 4.4 Site Environmental Audit

Site audits were carried out by ET on a weekly basis to monitor environmental issues at the construction sites to ensure that all mitigation measures were implemented timely and properly. The site audit findings for the reporting month are summarized in Appendix H. The site conditions were generally satisfactory. All required mitigation measures were implemented.

#### 4.5 Status of Environmental Licensing and Permitting

All permits/licenses obtained for the project are summarised in Table 4.3.

Table 4.3 Summary of Environmental Licensing and Permit Status

Description	Permit No.	Valid	Period	Highlights	Status
		From	To		
Varied Environmental Permit	EP-071/2000/D	28/09/20	-	The whole construction work site	Valid
Construction Noise Permit	GW-RS1025-24	15/11/24	11/05/25	Foundation works for Unit L13. Operation of PME during restricted hours.	Valid
WPCO Discharge Licence#	WT10002799- 2024	17/05/24	31/05/29	Foundation works for Unit L13	Valid
Waste Disposal Billing Account	Account No.: 7049726	09/01/24	-	Foundation works for Unit L13	Valid

Notes: # - Water quality monitoring was carried out in December 2024 and the result of which would be reported separately by the contractor.

#### 4.6 Implementation Status of Environmental Mitigation Measures

Mitigation measures detailed in the permits and the EM&A Manual (Construction Phase) are required to be implemented. An updated summary of the Environmental Mitigation Implementation Schedule (EMIS) is presented in Appendix I.

#### 4.7 Implementation Status of Event/Action Plans

The Event/Action Plans extracted from the EM&A Manual (Construction Phase) are presented in Appendix G.

#### 4.8 Implementation Status of Environmental Complaint Handling Procedures

In December 2024, no complaint in relation to the environmental impact of the construction activities was received.

Table 4.4 Environmental Complaints Received in December 2024

Case Reference / Date, Time Received / Date, Time Concerned	Descriptions / Actions Taken	Conclusion / Status
Nil	N/A	N/A

Table 4.5 Outstanding Environmental Complaints Carried Over

Case Reference / Date, Time Received / Date, Time Concerned	Descriptions / Actions Taken	Conclusion / Status
Nil	N/A	N/A

#### 5. FUTURE KEY ISSUES

#### 5.1 Key Issues for the Coming Month

Key issues to be considered in the coming month include:

#### Unit L13 Foundation Works

#### Noise Impact

- To continue monitoring the noise level during construction and to ensure compliance with the CNP's already obtained.
- To continue executing the preventive measures for avoiding noise exceedance and keep monitoring/reviewing the noise performance.

#### Air Impact

• To monitor and review the sufficiency of the dust suppression measures provided and increase the resources accordingly if necessary.

#### Water Impact

• To treat wastewater in sedimentation pit and tanks for reuse on water spraying and to ensure compliance with the WPCO discharge licence already obtained.

#### 5.2 Monitoring Schedules for the Next 3 Months

The tentative environmental monitoring schedules for the next 3 months are shown in Appendix

#### 5.3 Construction Program for the Next 3 Months

The tentative construction programs for the next 3 months are shown in Appendix J.

# 6. CONCLUSION

All monitoring work at designated stations was performed as scheduled satisfactorily. The environmental monitoring works and site inspection were performed as scheduled in the reporting month. All monitoring results were checked and reviewed.

No Action/Limit level exceedance on 1-hour and 24-hour TSP level was recorded in the reporting month.

No Action/Limit level exceedance on noise was recorded in the reporting month.

Environmental mitigation measures recommended in the EM&A manual for the construction activities were implemented in the reporting month. No complaint in relation to the environmental impact of the construction activities was received in the reporting month. No prosecution was received for this Project in the reporting period.

The environmental performance of the Project was generally satisfactory.

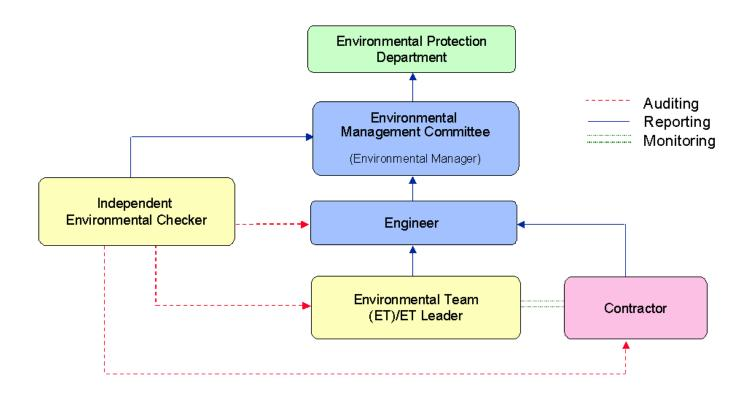


Figure A.1 Organisation of EM&A Programme at Construction Phase

# Appendix B Action and Limit Levels for Air Quality and Noise Monitoring

#### B.1. Air

Table B.1 Action and Limit Levels for 1-hour and 24-hour TSP

	Action Level, μg/m <sup>3</sup>	Limit Level, μg/m³
1-hour TSP*	340	500
24-hour TSP	190	260

\* No Action/Limit Level for 1-hour TSP is applied to AM4 where no real time dust monitor is installed.

#### **B.2.** Noise

Table B.2 AL Levels for Construction Noise (Other than Percussive Piling)

Parameters	Action	Limit
Noise Levels at the NSR's at Long Tsai Tsuen/Hung Shing Ye and school within the village of Tai Wan San Tsuen predicted by the noise alarm monitoring system  Manual noise monitoring at the nearest Pak Kok Tsui residences to cable landing points N4 and N5	When one or more documented complaints are received	<ul> <li>a. 75 dB(A) in L<sub>Aeq,30 min</sub> (07:00-19:00 hrs on normal weekdays) (Note 1)</li> <li>b. subject to statutory control under the Noise Control Ordinance (07:00-23:00 hrs on holidays and 19:00-23:00 hrs on all other days). Set to 60 dB(A) in L<sub>Aeq,5 min</sub></li> <li>c. subject to statutory control under the Noise Control Ordinance (23:00-07:00 hrs of next day). Set to 45 dB(A) in</li> </ul>
		L <sub>Aeq,5 min</sub>
NI.4	<u> </u>	1

#### Note:

1. For educational institution, the limit level shall be 70 dB(A), reduced to 65 dB(A) during examination periods.

# Appendix C Environmental Monitoring Schedule

Table C.1 Monitoring schedule for 24hr and 1hr TSP monitoring for Lamma Extension Construction (December 2024 to March 2025)

24hr TSP Monitoring	1hr TSP Monitoring
4/December/2024	4/December/2024 1500hr to 1800hr
10/December/2024	10/December/2024 1500hr to 1800hr
16/December/2024	16/December/2024 1500hr to 1800hr
22/December/2024	22/December/2024 1500hr to 1800hr
28/December/2024	28/December/2024 1500hr to 1800hr
3/January/2025	3/January/2025 1500hr to 1800hr
9/January/2025	9/January/2025 1500hr to 1800hr
15/January/2025	15/January/2025 1500hr to 1800hr
21/January/2025	21/January/2025 1500hr to 1800hr
27/January/2025	27/January/2025 1500hr to 1800hr
2/February/2025	2/February/2025 1500hr to 1800hr
8/February/2025	8/February/2025 1500hr to 1800hr
14/February/2025	14/February/2025 1500hr to 1800hr
20/February/2025	20/February/2025 1500hr to 1800hr
26/February/2025	26/February/2025 1500hr to 1800hr
4/March/2025	4/March/2025 1500hr to 1800hr
10/March/2025	10/March/2025 1500hr to 1800hr
16/March/2025	16/March/2025 1500hr to 1800hr
22/March/2025	22/March/2025 1500hr to 1800hr
28/March/2025	28/March/2025 1500hr to 1800hr

# APPENDIX D AIR QUALITY MONITORING RESULTS

Site: Lamma Power Station Extension

Month: December 2024 24 hour TSP Measurement:-

		TSP concentr	ation (µg/m³)			nther Information	,
Date	Reservoir (AM1)	East Gate (AM2)	Ash Lagoon (AM3)	Tai Yuen Village (AM4)	Mean Wind Speed (km/hr)	Prevailing Wind Dir.	Mean R.H.
	(111,11)	(111112)	(11115)	(21111)	(IIIII)	( )	(,0)
4/12/2024	39	40	22	4	35.1	70	73
10/12/2024	33	39	19	14	27.1	70	73
16/12/2024	37	48	22	8	19.2	360	44
22/12/2024	58	49	45	13	26.9	360	48
28/12/2024	60	81	61	6	33.7	360	43

# 1 hour TSP Measurement:-

		TSP	concentration (	$\mu g/m^3$ )
Date	Time	Reservoir (AM1)	East Gate (AM2)	Ash Lagoon (AM3)
	15:00 - 15:59	48	49	28
4/12/2024	16:00 - 16:59	46	45	26
	17:00 - 17:59	48	44	26
	15:00 - 15:59	24	30	16
10/12/2024	16:00 - 16:59	21	35	21
	17:00 - 17:59	30	37	24
	15:00 - 15:59	43	64	30
16/12/2024	16:00 - 16:59	55	55	23
	17:00 - 17:59	36	50	29
	15:00 - 15:59	58	60	45
22/12/2024	16:00 - 16:59	61	57	46
	17:00 - 17:59	59	53	45
	15:00 - 15:59	65	90	66
28/12/2024	16:00 - 16:59	56	79	62
	17:00 - 17:59	67	75	63

1-hr TSP 24-hr TSP (μg/m³) (μg/m³) 340 190 500 260

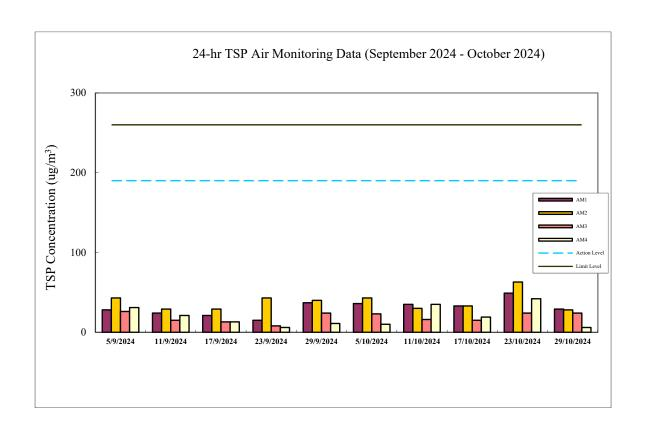
Calibration: Calibration details are shown in appendix F.

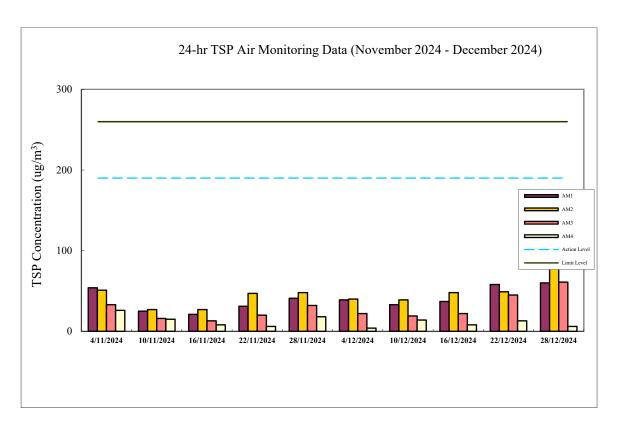
#### Equipment used:

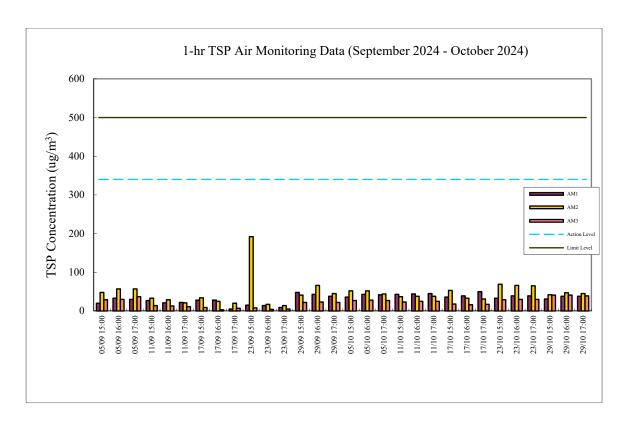
Action Level

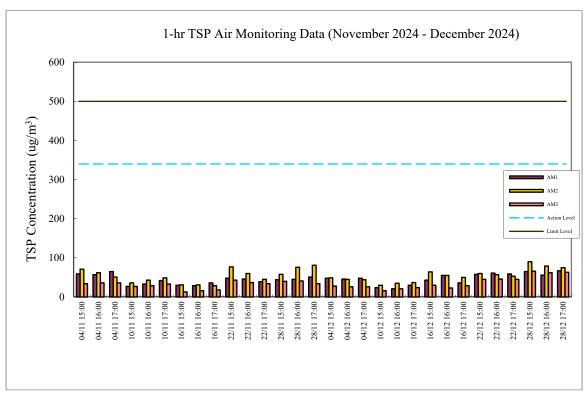
Limit Level

Location	1-hr TSP	24-hr TSP
Reservoir, East Gate and Ash Lagoon	TEOM	TEOM
Tai Yuen Village	-	MINIVOL Portable Sampler









# Appendix E Continuous Noise Monitoring Results for December 2024

Site: Lamma Power Station Extension Construction

Measurement Location: Ash Lagoon and Ching Lam

Measurement Parameter: 30-min Leq (07:00-19:00 hrs on normal weekdays)

5-min Leq (07:00-23:00 hrs on holidays and 19:00-23:00 hrs on all other days, and 23:00-

07:00 hrs of next day)

Noise Equipment: B&K 2250 sound level meters and B&K 4231 sound

Level calibrator

Lab. Calibration Date: B&K 2250 sound level meters - 20/9/2023 (Ash Lagoon)

15/8/2023 (Ching Lam)

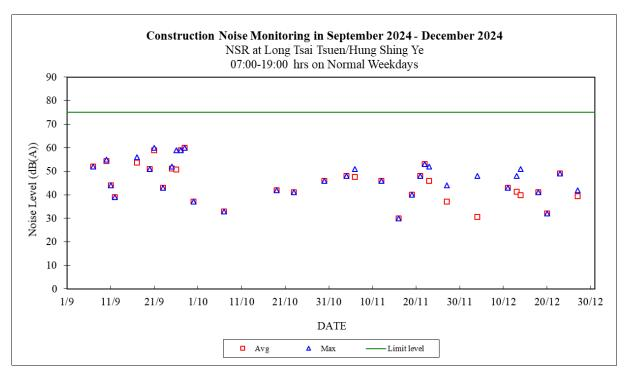
B&K 4231 calibrator (10/5/2024)

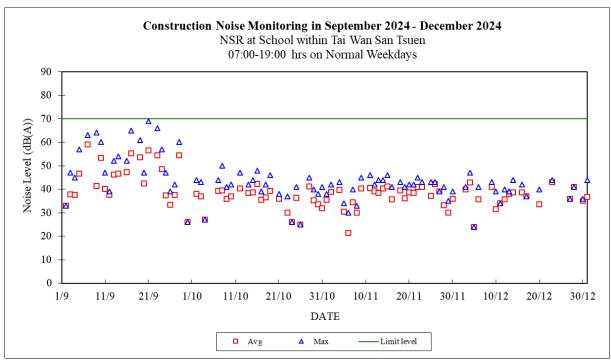
					Calcula	ted	
		Calcula	ated		Noise		
		Noise			Level a	ıt.	
		Level a		Limit	NSR at		Limit
		NSR at	Long	Noise	school	CIIC	Noise
Date	Time	Tsai		Level	within	Таі	Level
		Tsuen/H		(dB(A))	Wan San		(dB(A))
		Shing Y		(42 (11))	Tsuen		(GE (11))
		(dB(A))	1		(dB(A))		
		Max	Avg	1	Max	Avg	
1/12/2024	07:00-23:00	57	38	60	46	35	60
1/12/2024	23:00-07:00	42	37	45	43	40	45
2/12/2024	07:00-19:00			75			70
2/12/2024	19:00-23:00	35	35	60	30	30	60
2/12/2024	23:00-07:00			45	44	41	45
3/12/2024	07:00-19:00			75	41	40	70
3/12/2024	19:00-23:00	40	36	60	52	40	60
3/12/2024	23:00-07:00	43	37	45	45	39	45
4/12/2024	07:00-19:00	48	31	75	47	43	70
4/12/2024	19:00-23:00			60	46	42	60
4/12/2024	23:00-07:00			45	45	39	45
5/12/2024	07:00-19:00			75	24	24	70
5/12/2024	19:00-23:00	43	39	60	43	37	60
5/12/2024	23:00-07:00	37	37	45	41	35	45
6/12/2024	07:00-19:00			75	41	36	70
6/12/2024	19:00-23:00	41	34	60	39	32	60
6/12/2024	23:00-07:00	38	35	45	41	34	45
7/12/2024	07:00-19:00			75			70
7/12/2024	19:00-23:00			60	45	35	60
7/12/2024	23:00-07:00			45	43	37	45
8/12/2024	07:00-23:00	43	31	60	50	36	60
8/12/2024	23:00-07:00	41	41	45	39	31	45
9/12/2024	07:00-19:00			75	43	41	70
9/12/2024	19:00-23:00	40	40	60	34	34	60
9/12/2024	23:00-07:00	35	34	45	41	34	45
10/12/2024	07:00-19:00			75	39	32	70
10/12/2024	19:00-23:00	40	36	60	43	36	60
10/12/2024	23:00-07:00	38	32	45	43	34	45
11/12/2024	07:00-19:00	43	43	75	34	34	70
11/12/2024	19:00-23:00	41	30	60	41	35	60
11/12/2024	23:00-07:00	39	36	45	41	33	45
12/12/2024	07:00-19:00			75	40	36	70
12/12/2024		37	33		43		60
	19:00-23:00	3 /	33	60 45	43	36 34	45
12/12/2024	23:00-07:00						
13/12/2024	07:00-19:00	48	41	75	39	38	70
13/12/2024	19:00-23:00	38	36	60	49	37	60
13/12/2024	23:00-07:00			45	45	40	45

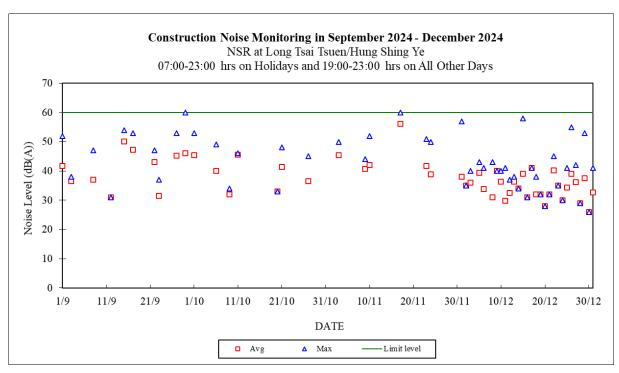
14/12/2024	07:00-19:00	51	40	75	44	39	70
14/12/2024	19:00-23:00	34	34	60	38	33	60
14/12/2024	23:00-07:00			45	45	42	45
15/12/2024	07:00-23:00	58	39	60	46	39	60
15/12/2024	23:00-07:00			45	44	41	45
16/12/2024	07:00-19:00			75	42	39	70
16/12/2024	19:00-23:00	31	31	60	39	35	60
16/12/2024	23:00-07:00			45	45	39	45
17/12/2024	07:00-19:00			75	37	37	70
17/12/2024	19:00-23:00	41	41	60	40	37	60
17/12/2024	23:00-07:00			45	44	39	45
18/12/2024	07:00-19:00	41	41	75			70
18/12/2024	19:00-23:00	38	32	60	39	30	60
18/12/2024	23:00-07:00			45	35	25	45
19/12/2024	07:00-19:00			75			70
19/12/2024	19:00-23:00	32	32	60	35	35	60
19/12/2024	23:00-07:00	-		45	43	40	45
20/12/2024	07:00-19:00	32	32	75	40	34	70
20/12/2024	19:00-23:00	28	28	60	44	40	60
20/12/2024	23:00-07:00	-		45	43	40	45
21/12/2024	07:00-19:00	1		75			70
21/12/2024	19:00-23:00	32	32	60	42	32	60
21/12/2024	23:00-07:00			45	44	41	45
22/12/2024	07:00-23:00	45	40	60	41	37	60
22/12/2024	23:00-07:00			45	43	40	45
23/12/2024	07:00-19:00	49	49	75	44	43	70
23/12/2024	19:00-23:00	35	35	60	45	39	60
23/12/2024	23:00-07:00			45	45	41	45
24/12/2024	07:00-19:00			75			70
24/12/2024	19:00-23:00	30	30	60	26	26	60
24/12/2024	23:00-07:00	38	34	45	43	40	45
25/12/2024	07:00-23:00	41	34	60	48	38	60
25/12/2024	23:00-07:00	36	33	45	42	39	45
26/12/2024	07:00-23:00	55	39	60	40	34	60
26/12/2024	23:00-07:00			45	38	32	45
27/12/2024	07:00-19:00	42	39	75	36	36	70
27/12/2024	19:00-23:00	42	36	60	42	35	60
27/12/2024	23:00-07:00			45	43	37	45
28/12/2024	07:00-19:00			75	41	41	70
28/12/2024	19:00-23:00	29	29	60	44	36	60
28/12/2024	23:00-07:00			45	42	34	45
29/12/2024	07:00-23:00	53	38	60	47	37	60
29/12/2024	23:00-07:00	34	32	45	40	34	45
30/12/2024	07:00-19:00			75	36	35	70
30/12/2024	19:00-23:00	26	26	60	42	34	60
30/12/2024	23:00-07:00			45	42	34	45
31/12/2024	07:00-19:00	 // 1	22	75	44	37	70
31/12/2024	19:00-23:00 23:00-07:00	41	33	60	44	40	60
31/12/2024	23:00-07:00	35	32	45	45	40	45

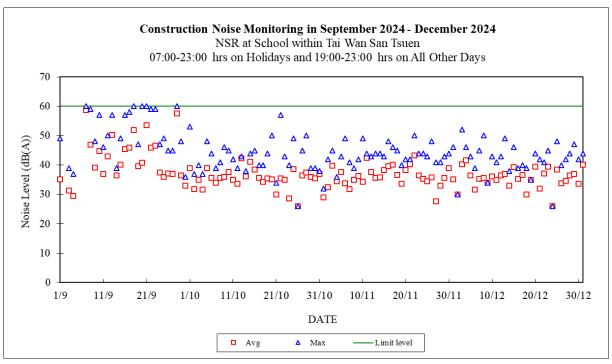
#### Note:

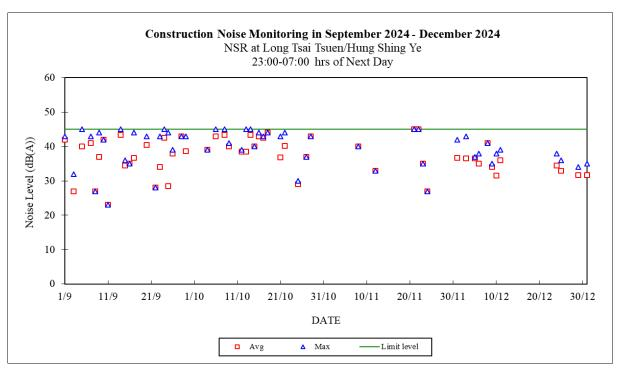
- a. "---" represents the measured noise monitoring data lower than the established notional background level/discarded under strong wind.
- b. Continuous noise monitoring was also carried out at holidays & eveningtime (07:00-23:00 hrs on holidays and 19:00-23:00 hrs on all other days) and night-time (23:00-07:00 hrs of next day).

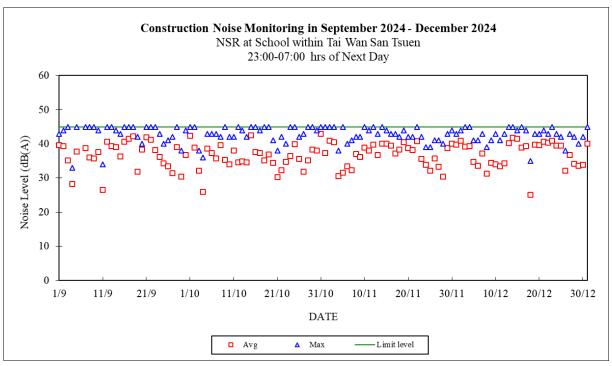












# Appendix F

The QA/QC Procedures and Results

# The Hongkong Electric Co., Ltd. Lamma Power Station Extension TEOM Continuous Dust Monitor Data Quality Assurance Log Sheet

Month: December Year: 2024

Reservoir (AM1)					
Date	Frequency (Hz) (240 - 275)	Operation Mode (Mode 4)	Main Flow (I/min) (2.70 - 3.30)	Bypass Flow (I/min) (12.30 - 15.04)	
4/12/2024	259.464	4	2.72	13.95	
10/12/2024	258.841	4	2.37	14.03	
16/12/2024	258.341	4	2.19	14.33	
22/12/2024	260.354	4	2.94	14.33	
28/12/2024	259.607	4	2.40	14.31	

East Gate (AM2)						
Date	Frequency (Hz) (240 - 275)	Operation Mode (Mode 4)	Main Flow (I/min) (2.70 - 3.30)	Bypass Flow (I/min) (12.30 - 15.04)		
4/12/2024	265.146	4	3.00	13.68		
10/12/2024	264.438	4	3.00	13.68		
16/12/2024	263.762	4	3.00	13.68		
22/12/2024	262.969	4	3.00	13.68		
28/12/2024	264.749	4	3.00	13.68		

	Ash Lagoon (AM3)						
Date	Frequency (Hz) (240 - 275)	Operation Mode (Mode 4)	Main Flow (l/min) (2.70 - 3.30)	Bypass Flow (l/min) (12.30 - 15.04)			
4/12/2024	257.032	4	1.71	12.90			
10/12/2024	256.692	4	1.61	12.95			
16/12/2024	256.399	4	1.51	12.94			
22/12/2024	257.834	4	3.11	14.17			
28/12/2024	257.146	4	3.11	14.16			

Maintenance Record					
	Reservoir	East Gate	Ash Lagoon		
TEOM Filter Exchange	1	1	1		
Clean TSP Inlet	<b>✓</b>	1	1		
Replace flow in-line filter	✓	1	1		
Pump Repair					
Leak Check					
Flow audit					
Flow Controller Calibration					
A/C filter cleaning					

Remarks:

Prepared by: Chris Chan

Checked by: HY Chan

# The Hongkong Electric Co., Ltd. Mini Volume Air Sampler Site Visit Log Sheet

Attendance Log	Site Name: Tai Yuen Village (AM4)
----------------	-----------------------------------

Date/Time	Staff Name
23/12/2024 / 15:45	David Tsang

# Equipment / Item

Equipment / Item	Serial No. / No.
MINIVOL	3393
Used Filter Paper No.	MT59
New Filter Paper No.	MT60

Type of Filter: Glass-fibre

l.	Calibration is performed by using Drycal DC-2 Flow Calibrator 5 std. L/min set point is recommended						
	Before: After:			5.00 (No Adjustment)			
II.	General Servi	ces					
	<ol> <li>Clean Rotameter:</li> <li>Clean / Replace Pump Valves:</li> <li>Clean / Replace Pump Diaphragms:</li> <li>Clean Impaction Inlet:</li> <li>Replace Timer Battery Every 6 months:</li> <li>Replace Inlet Filter:</li> </ol>			Yes No No Yes Yes Yes			
Ш.	Remarks						
Con	ducted by:	David Tsang	Checked by:	SM Hon			

# The Hongkong Electric Co., Ltd. Lamma Power Station Extension Noise Monitoring Station Daily Calibration Records

Date	Location: Ash Lagoon		Location: Ching Lam	
	Calibration Results	Deviation from	Calibration Results	Deviation from
		Reference (dB)		Reference (dB)
01/12/2024	Passed	0.02	Passed	-0.06
02/12/2024	Passed	-0.01	Passed	-0.04
03/12/2024	Passed	-0.03	Passed	-0.08
04/12/2024	Passed	-0.02	Passed	-0.05
05/12/2024	Passed	-0.03	Passed	-0.07
06/12/2024	Passed	-0.03	Passed	-0.04
07/12/2024	Passed	0.09	Passed	-0.02
08/12/2024	Passed	0.07	Passed	-0.04
09/12/2024	Passed	-0.03	Passed	-0.05
10/12/2024	Passed	-0.02	Passed	-0.02
11/12/2024	Passed	-0.02	Passed	-0.03
12/12/2024	Passed	0.05	Passed	-0.03
13/12/2024	Passed	0.04	Passed	-0.04
14/12/2024	Passed	0.05	Passed	<b>-</b> 0.10
15/12/2024	Passed	0.05	Passed	-0.09
16/12/2024	Passed	0.05	Passed	-0.04
17/12/2024	Passed	0.04	Passed	-0.05
18/12/2024	Passed	0.06	Passed	-0.03
19/12/2024	Passed	0.06	Passed	-0.04
20/12/2024	Passed	0.04	Passed	-0.05
21/12/2024	Passed	0.07	Passed	0.00
22/12/2024	Passed	0.04	Passed	-0.04
23/12/2024	Passed	0.03	Passed	-0.04
24/12/2024	Passed	0.03	Passed	-0.01
25/12/2024	Passed	0.01	Passed	-0.04
26/12/2024	Passed	-0.04	Passed	-0.02
27/12/2024	Passed	-0.04	Passed	-0.02
28/12/2024	Passed	0.06	Passed	-0.08
29/12/2024	Passed	0.00	Passed	-0.04
30/12/2024	Passed	0.01	Passed	-0.03
31/12/2024	Passed	0.04	Passed	0.05

#### Remarks:

- 1. The B&K sound level meter at the noise monitoring station has an advanced feature of internal calibration checking (viz. Charge Injection Calibration (CIC)). CIC is a B&K patented method for in situ verification of the integrity of the entire sound measurement chain (including microphone, preamplifier and cabling).
- 2. The acceptance criterion of deviation from reference is  $\pm$  0.5 dB.

## Appendix G Event/Action Plans

Table G.1 Event and Action Plans for Air Quality

Event	Monitoring		Action				
	ET Leader	IEC	Engineer	Contractor			
Action Level							
Exceedance of one sample	Identify source Inform Engineer and IEC verbally Repeat measurement to confirm finding	Check monitoring data submitted by ET and advise Engineer.	Notify Contractor Checking monitoring data and contractor's working methods	Rectify any unacceptable practice amend any working methods if appropriate			
Exceedance of two or more consecutive samples	Identify source Inform Engineer and IEC verbally Repeat measurement to confirm finding Increase monitoring frequency Discuss with Engineer and Contractor on remedial actions required If exceedance continues, arrange meeting with Engineer If exceedance stops, discontinue additional monitoring	Check monitoring data submitted by ET and advise Engineer.  Provide feedback to the Engineer on the remedial actions proposed by the ET / Contractor  Advise Engineer on the effectiveness of the proposed remedial measures  Verify the implementation of the remedial measures	Confirm receipt of notification of failure in writing Notify contractor Checking monitoring data and contractor's working methods Discuss proposed remedial actions with the ET and Contractor Ensure remedial actions properly implemented	Submit proposals for remedial actions to Engineer within 3 working days of notifications Implement the agreed proposals  Amend proposal if appropriate			
Limit level							
Exceedance of one sample	Repeat measurement to confirm finding. Identify the source(s) of the impact. If the exceedance is found to be valid and due to the Construction works, verbally advise the Contractor, Engineer and IEC, and inform the EPD of the exceedance, as soon as practicable. Increase monitoring frequency to daily Assess the effectiveness of the contractor's remedial actions and keep Engineer, IEC and EPD informed of the results	Check monitoring data submitted by ET and advise Engineer Provide feedback to the Engineer on the remedial actions proposed by the ET / Contractor Advise Engineer on the effectiveness of the proposed remedial measures Verify the implementation of the remedial measures	Confirm receipt of notification of failure in writing Notify Contractor Checking monitoring data and Contractor's working method Discuss with ET and Contractor on remedial actions to be provided Ensure remedial measures properly implemented	Take immediate action to avoid further exceedance Submit proposals for remedial actions to Engineer within 3 working days of notifications Implement the agreed proposals Amend proposal if appropriate			
Exceedance of two or more	Identify source	Provide feedback to the Engineer on the remedial actions proposed by the	Confirm receipt of notification of	Take immediate action to			

Event	Monitoring		Action			
	ET Leader	IEC	Engineer	Contractor		
consecutive	If the exceedance is found to be valid	ET / Contractor	failure in writing	avoid further exceedance		
samples	and due to the construction works, verbally advise the Contractor, Engineer	Advise Engineer on the effectiveness of the proposed remedial measures	Checking monitoring data and Contractor's working methods	Submit proposals for remediactions to Engineer within 3 working days of notification		
	and IEC, and inform the EPD of the exceedance as soon as practicable.	Verify the implementation of the	Notify Contractor			
	Repeat measurement to confirm finding	remedial measures	Discuss proposed remedial actions with ET and Contractor	Implement the agreed proposals		
	Increase monitoring frequency to daily Carry out analysis of Contractor's		Ensure remedial measures properly implemented	Resubmit proposals if probl still not under control		
	working procedures to determine possible mitigation to be implemented		If exceedance continues, consider what portion of the work is	Stop the relevant portion of works as determined by the		
	Arrange meeting with Engineer and Contractor to discuss the remedial actions to be taken		responsible and instruct the Contractor to stop the portion of work until the exceedance is abated	Engineer until the exceedance is abated		
	If exceedance stops, discontinue additional monitoring					

Table G.2 Event and Action Plans for Construction Noise

Exceedance	ET Leader	IEC	Engineer	Contractor
Action Level	Undertake noise measurement/check monitoring data to establish validity of complaint.	Review the analysed results submitted by the ET.	Notify Contractor of the complaint if proven.	Submit proposals for remedial actions to Engineer.
	If the complaint is valid, inform Engineer and IEC verbally.	Review the remedial measures proposed by the Contractor and advise the Engineer and ET accordingly.	Check Contractor's working methods and advise IEC and ET accordingly.	Amend proposals if required by the Engineer.
	Identify the source(s) of the noise.	Verify the implementation of the remedial measures.	Remind the Contractor of his contractual obligations and discuss remedial actions.	Implement the remedial actions immediately upon instruction from the Engineer.
	Discuss remedial actions required with Contractor and Engineer.		Keep the Contractor informed of the efficacy of remedial actions.	Liaise with the Engineer to optimise the effectiveness of the agreed mitigation.
	Increase manual monitoring frequency to assess efficacy of remedial measures.			
	If exceedance continues, review implementation of appropriate mitigation measures.			
Limit Level	Repeat manual measurement/check monitoring data to confirm findings.	Agree potential remedial actions with Engineer, ET and Contractor.	Notify Contractor of exceedance.	Take immediate action to avoid further exceedance.
	Identify the source(s) of the impact. If the exceedance is found to be valid and due to	Review Contractor's remedial actions / measures to ensure their effectiveness	Check Contractor's working methods and advise IEC and ET accordingly.	Submit proposals for remedial actions to Engineer.
	the Construction works, verbally advise the Contractor, Engineer and IEC, and inform the EPD of the exceedance, as soon as practicable.	and advise the Engineer and ET accordingly.	Discuss with Contractor the remedial actions to be implemented.	Amend proposals if required by the Engineer.
		Verify the implementation of the remedial measures	Keep the Contractor informed of the efficacy of remedial actions.	Implement remedial actions immediately
	Discuss remedial actions required with Engineer.		If the exceedance continues, consider	upon instruction from the Engineer.
	Increase manual monitoring frequency to assess efficacy of remedial measures.		what portion of the work is responsible and instruct the Contractor to stop the portion of work until the exceedance is abated	If the exceedance continues, consider what portion of the work is responsible and, as instructed by the Engineer, stop the portion of work until the exceedance is abated

Table G.3 Event and Action Plans for Water Quality

Exceedance	ET Leader	IEC	Engineer	Contractor
Action level exceeded on one sampling day	Verbally inform the Contractor, and IEC. Repeat in-situ measurement to confirm findings; Identify source(s) of impact; Check monitoring data, all plant, equipment and Contractor's working methods; Discuss mitigation measures with Engineer and Contractor; Repeat measurement on next day of exceedance.	Provide feedback to the Engineer on the remedial actions proposed by the ET / Contractor  Advise Engineer on the effectiveness of the proposed remedial measures  Verify the implementation of the remedial measures	Discuss with Contractor the proposed mitigation measures; Make agreement on the mitigation measures to be implemented; Assess the effectiveness of the implemented mitigation measures.	Inform the Engineer and confirm notification of the non-compliance in writing; Rectify unacceptable practice; Check all plant and equipment; Consider changes of working methods; Propose and discuss mitigation measures with Engineer; Implement the agreed mitigation measures.
Action level exceeded on more than one consecutive sampling day	Repeat in-situ measurements to confirm findings; Identify source(s) of impact; Inform Contractor and IEC; Check monitoring data, all plant, equipment and Contractor's working methods; Discuss mitigation measure with Engineer and Contractor; Ensure mitigation measures are implemented; Prepare to increase the monitoring frequency to daily; Repeat measurement on next day of exceedance.	Provide feedback to the Engineer on the remedial actions proposed by the ET / Contractor  Advise Engineer on the effectiveness of the proposed remedial measures  Verify the implementation of the remedial measures	Discuss with ET and Contractor on the proposed mitigation measures; Make agreement on the mitigation measures to be implemented; Assess the effectiveness of the implemented mitigation measures.	Inform the Engineer and confirm notification of the non-compliance in writing; Rectify unacceptable practice; Check all plant and equipment; Consider changes of working methods; Propose mitigation measures to Engineer within 3 working days and discuss with ET and Engineer; Implement the agreed mitigation measures.
Limit level exceeded on one sampling day	Verbally inform the Contractor, IEC and the EPD of the exceedance; Repeat in-situ measurement to confirm findings; Identify source(s) of impact; Check monitoring data, all plant,	Provide feedback to the Engineer on the remedial actions proposed by the ET / Contractor  Advise Engineer on the effectiveness of the proposed remedial measures  Verify the implementation of the remedial measures	Discuss with Contractor on the proposed mitigation measures; Request Contractor to critically review the working methods; Make agreement on the mitigation measures to be implemented; Assess the effectiveness of the	Inform the Engineer and confirm notification of the non-compliance in writing; Rectify unacceptable practice; Check all plant and equipment; Consider changes of working methods; Propose mitigation measures to Engineer

Exceedance	ET Leader	IEC	Engineer	Contractor		
	equipment and Contractor's working methods;		implemented mitigation measures.	within 3 working days and discuss with Engineer;		
	Discuss mitigation measure with Engineer and Contractor;			Implement the agreed mitigation measures.		
	Ensure mitigation measures are implemented;					
Limit level exceeded by more than one	Increase the monitoring frequency to daily until no exceedance of Limit level.					
	Repeat in-situ measurement to confirm findings; Identify source(s) of impact;	Provide feedback to the Engineer on the remedial actions proposed by the ET / Contractor	Discuss with Contractor on the proposed mitigation measures; Request Contractor to critically	Inform the Engineer and confirm notification of the non-compliance in writing;		
consecutive sampling day	Inform Contractor, IEC and EPD;	Advise Engineer on the effectiveness of the	review the working methods;	Rectify unacceptable practice;		
ampning day	Check monitoring data, all plant, equipment and Contractor's	proposed remedial measures  Verify the implementation of the remedial	Make agreement on the mitigation measures to be implemented;	Implement the agreed mitigation		
	working methods;	measures	Assess the effectiveness of the implemented mitigation measures; Consider and instruct, if necessary,			
	Discuss mitigation measure with Engineer and Contractor;					
	Ensure mitigation measures are implemented;		the Contractor to slow down or to stop all or part of the marine works			
	Increase the monitoring frequency to daily until no exceedance of Limit level for two consecutive days.		until no exceedance of the Limit Level.	As directed by the Engineer, to slow down or to stop all or part of the marine work		

## **Appendix H Summary of Site Audit Findings**

Appendix it Summary of Site Addit Findings
L13 Foundation Works
Dates of Inspection: 4/12/2024, 11/12/2024, 18/12/2024 and 27/12/2024
Summary of Findings
General
- No environmental deficiency identified.
Air Quality
- No environmental deficiency identified.
Noise
- No environmental deficiency identified.
Water Quality
- No environmental deficiency was identified.
Waste Management

No environmental deficiency identified.

# **Summary of EMIS**

# **Power Station – (Part B of EIA Report)**

## **Construction Phase Mitigation Measures and their Implementation**

EM&A Log Ref.	Mitigation Measures	Implementation Status
	AIR QUALITY	
A1	For general construction works, the dust control measures stipulated under the Air Pollution Control (Construction Dust) Regulation shall be complied with, such as:	
	the haul roads shall be sprayed with water to keep the entire road surface wet.	С
	• the load carried by vehicle shall be covered by impervious sheeting to ensure no leakage of dusty materials from the vehicle.	С
	the heights from which fill materials are dropped shall be controlled to a practical level to minimise the fugitive dust arising from unloading.	С
A2	For the concrete batching plant, the following control measures are recommended:	
	• loading, unloading, handling, transfer or storage or any dusty materials shall be carried out in a totally enclosed system.	С
	The materials which may generate airborne dust emissions shall be wetted by water spray system.	С
	All receiving hoppers shall be enclosed on three sides up to 3m above unloading point.	С
	All conveyor transfer points shall be totally enclosed.	С
		Г
	WATER QUALITY	
B1	Silt curtains shall be installed on the eastern, southern and north western sides of the reclamation site during dredging for the reclamation construction. This is a required mitigation measure for the construction works and shall be implemented prior to the commencement of bulk dredging. **	N/A
В3	As a necessary operational constraint combined bulk dredging and sand filling for site formation shall not be permitted at any time. In addition, sand filling for site platform shall take place behind constructed sea walls which pierce the water surface. **	N/A
B4	HEC shall ensure design to divert all storm drains away from Hung Shing Ye Bay. **	N/A
B5	Sand fill for the rubble mound seawalls shall be placed by controlled pumping down the trailer arm. **	N/A
В6	EM&A shall confirm the acceptability of any impacts during construction and should any unacceptable impacts be found then one or more of the following mitigation measures shall be implemented: **	N/A
	<ul> <li>reducing the number of dredgers working at any one time;</li> <li>reducing the rate of working of the dredgers;</li> <li>temporary suspension of operations;</li> <li>phasing of the works so that dredging / filling is only undertaken at certain stages of the tidal cycle.</li> </ul>	

EM&A Log Ref.	Mitigation Measures	Implementation Status
В7	In addition to the above specific measures the following general working procedures shall be adopted. **	
	fully-enclosed or watertight grabs shall be used to minimise loss of sediment during the raising of loaded grabs through the water column;	N/A
	the descent speed of grabs shall be controlled to minimise the seabed impact speed and to reduce the volume of over dredging;	N/A
	barges shall be loaded carefully to avoid splashing of material;	N/A
	all barges used for the transport of dredged materials shall be fitted with tight bottom seals in order to prevent leakage of material during loading and transport;	N/A
	all barges shall be filled to a level which ensures that material does not spill over during loading and transport to the disposal site and that adequate freeboard is maintained to ensure that the decks are not washed by wave action;	N/A
	• the speed of trailer dredgers shall be controlled to prevent propeller wash from stirring up the sea bed sediments;	N/A
	"rainbowing" sand fill from trailer dredgers shall not be permitted; and	N/A
	the works shall cause no visible foam, oil, grease or litter or other objectionable matter to be present in the water within and adjacent to the dredging site and along the route to the disposal site.	N/A
B8	Cumulative impacts shall be assessed through EM&A. Co-ordination with the EM&A consultants for other projects to determine if any exceedances are caused by the other projects or by HEC's activities. Should monitoring results indicate exceedances at sensitive receivers due to HEC's activities, then the above described mitigation measures shall be implemented until impacts reduce to acceptable levels. **	N/A
	NOISE	
C1	General noise mitigation measures shall be employed at all work sites throughout the construction phase.	С
C2	Mitigate against general construction noise during Sunday's and public holidays, either at source with portable noise barriers, or by rescheduling of some PMEs to less sensitive time periods.	С
С3	Mitigate against night time noise from dredging equipment, with silencers or mufflers. **	N/A
		T
	LANDSCAPE & VISUAL IMPACTS	
D1	The following mitigation measures shall be allowed for landscape and visual improvement:	
	Use rubble mound seawall along south and west edges of the reclamation to provide a more natural look.	С
	Break the mass of main buildings by varying the height/division into smaller units.	С
	Plant trees and vegetation for screening.	С
	Adopt colour scheme to blend the buildings into the scenery.	С

EM&A Log Ref.	Mitigation Measures	Implementation Status						
	WASTE MANAGEMENT							
E1	HEC to submit a Waste Management Plan for the construction phase to EPD. The Plan shall be verified by the IEC and shall describe the arrangements for avoidance, reuse, recovery and recycling, storage, collection, treatment and disposal of different categories of waste to be generated from the construction activities and shall take into account the recommendations of the EIA report.							
	Dredging Waste							
E2	All vessels for marine transportation of dredged sediment shall be fitted with tight fitting seals to their bottom openings to prevent leakage of materials. In addition, loading of barges and hoppers shall be controlled to prevent splashing of dredged material into the surrounding water, and barges or hoppers should under no circumstances be filled to a level which shall cause the overflowing of materials or polluted water during loading or transportation**	N/A						
	Storage, Collection and Transport of Waste							
E3	Minimise windblown litter and dust during transportation by either covering trucks or transporting wastes in enclosed containers.	С						
	Obtain the necessary waste disposal permits from the appropriate authorities, if they are required, in accordance with the Waste Disposal Ordinance (Cap.354), Waste Disposal (Chemical Waste) (General) Regulation (Cap.354), the Crown Land Ordinance (Cap 28), Dumping at Sea Ordinance (Cap 466) and Work Branch Technical Circular No. 22/92, Marine Disposal of Dredged Mud.	С						
	Disposal of waste at Licensed sites;	C						
	Develop procedures such as a ticketing system to facilitate tracking of marine mud and chemical waste, and to ensure that illegal disposal does not occur;	С						
	<ul> <li>Segregate and sort the waste materials into 3 categories:</li> <li>public fill (e.g. concrete and rubble) for re-use on-site or disposal at a public filling area;</li> <li>re-use and/or recycling waste (e.g. steel and other metals);</li> <li>waste which cannot be re-used and/or recycled (e.g. wood, glass and plants) for landfill disposal.</li> </ul>	С						
	<ul> <li>plastic) for landfill disposal.</li> <li>The sorting process shall be carefully monitored to avoid missing of the 3 categories. Different types of wastes shall be stockpiled and stored in different containers or skips to enhance re-use or recycling of materials and their proper disposal.</li> </ul>							
	Maintain records of the quantities of wastes generated and disposed off-site for each category of waste.	С						
E4	Chemical waste that is produced, as defined by Schedule 1 of the Waste Disposal (Chemical Waste) (General) Regulation, shall be handled in accordance with the Code of Practice on the Packaging, Handling and Storage of Chemical Wastes	С						
	LAND CONTAMINATION							
F1	No land Contamination mitigation measures are required during the construction phase.	N/A						
	MARINE ECOLOGY							

EM&A Log Ref.	Mitigation Measures	Implementation Status					
G1	All percussive piling works shall be conducted on reclaimed land to avoid noise impact to marine mammals**	N/A					
G2	All construction related vessels shall approach the extension site from the north and via the East Lamma Channel to avoid disturbance to the finless porpoise**	N/A					
G3	Rubble mound seawall to the south and west edges of the reclamation to enhance recolonisation of marine organisms**	N/A					
G4	Artificial Reefs of a volume not less than 400 m <sup>3</sup> shall be deployed in a location to be decided upon consultation with the Director of Agriculture and Fisheries to serve the purpose of an Additional Habitat Enhancement Measure.**						
	FISHERIES						
H1	No Fisheries-specific mitigation measures are required during the construction phase.	N/A					
	RISK ASSESSMENT						
I1	No risk mitigation measures are required during the construction phase.	N/A					

### Remarks:

No dredging and reclamation work would be involved for L13 construction Compliance with mitigation measure Non-compliance with mitigation measure \*\*

C

NC

Not Applicable N/A

#### Appendix J SUNLEY ENGINEERING & CONSTRUCTION CO., LTD. Contract No. 23/83004 - Lamma Power Station Extension Preparatory Field Works for L13 Master Programme v0 28-12-2023 ID Task Name Duration Start Finish M15 M16 M10 M12 Sat 30/12/23 Fri 28/2/25 Kev Date 427 days Commencement date 0 days Sat 30/12/23 Sat 30/12/23 Duration of works 427 days Sat 30/12/23 Fri 28/2/25 Site possession date Sat 30/12/23 Sat 30/12/23 0 days Completion of the Contract Fri 28/2/25 Fri 28/2/25 0 days Total Contract Period 427 days Sat 30/12/23 Fri 28/2/25 21 days Sat 30/12/23 Fri 19/1/24 10 Coordination with utility companies 14 days Sat 30/12/23 Fri 12/1/24 Pre-construction condition survey 14 days Sat 30/12/23 Fri 12/1/24 12 Notification of commencement of works to Labour Department Sat 30/12/23 Fri 5/1/24 7 days 13 Notification of air pollution control for commencement of works to EPD 7 days Sat 30/12/23 Fri 5/1/24 14 Application of water discharge licence from EPD 7 days Sat 30/12/23 Fri 5/1/24 15 Application for billing account for disposal of construction waste from EPD 7 days Sat 30/12/23 Fri 5/1/24 16 CCTV for existing underground drainage pipe around site boundary 21 days Sat 30/12/23 Fri 19/1/24 17 Utility detection for existing underground cables 21 days Sat 30/12/23 Fri 19/1/24 18 Site clearance 21 days Sat 30/12/23 Fri 19/1/24 19 Set up contractor's site office 21 days Sat 30/12/23 Fri 19/1/24 20 Installation of monitoring checkpoints 21 days Sat 30/12/23 Fri 19/1/24 Submission of BA10 for ELS & foundation works 21 7 days Sat 30/12/23 Fri 5/1/24 22 23 47 days Sat 30/12/23 Predrilling Works Wed 14/2/24 24 BA10 submission 7 days Sat 30/12/23 Fri 5/1/24 Drilling rigs & materials mobilization 25 7 days Sat 30/12/23 Fri 5/1/24 Predrilling works (39 holes) 26 40 days Sat 6/1/24 Wed 14/2/24 27 Completion of predrilling works 0 days Wed 14/2/24 Wed 14/2/24 28 29 Construction Works 381 days Wed 14/2/24 Fri 28/2/25 Mon 30/12/24 Bored Pile Works 321 days Wed 14/2/24 30 31 Plant Mobilization for Bored Pile Construction Tue 27/2/24 14 days Wed 14/2/24 32 33 Crawler crane, oscillator & RCD 14 days Wed 14/2/24 Tue 27/2/24 Completion of plant mobilization for bored pile construction 0 days Tue 27/2/24 Tue 27/2/24 34 Delivery of Temporary Steel Casing for Bored Pile Construction 200 days Thu 22/2/24 Sun 8/9/24 36 37 Duration for delivery of temporary steel casing 200 days Thu 22/2/24 Sun 8/9/24 Completion of delivery of temporary steel casing for bored pile construction 0 days Sun 8/9/24 Sun 8/9/24 38 39 Delivery of Permanent Casing, Single Wall & Double Wall Liners 294 days Thu 15/2/24 Wed 4/12/24 40 45 days Sat 30/3/24 Testing for liner Thu 15/2/24 41 Duration for delivery of permanent casing and lines 250 days Sat 30/3/24 Wed 4/12/24 42 43 307 days Wed 28/2/24 Mon 30/12/24 **Bored Pile Construction** 1st set plant - BP4 > BP8 > BP12 > BP16 > BP20 > BP23 > BP25 Tue 3/12/24 44 Wed 28/2/24 280 days 45 2nd set plant - BP13 > BP17 > BP21 > BP24 > BP26 > BP27 > BP22 > G9 280 days Wed 28/2/24 Tue 3/12/24 46 3rd set plant - BP6 > BP01 > BP5 > BP28 > BP9 > BP29 > BP18 > G10 Wed 28/2/24 Tue 3/12/24 280 days 47 4th set plant - BP02 > BP19 > BP15 > BP14 > BP10 > BP11 > BP7 > BP3 280 days Wed 28/2/24 Tue 3/12/24 48 Tue 29/10/24 5th set plant - G1 > G2 > G4 > G3 > G5 > G6 > G8 > G7 245 days Wed 28/2/24 49 Interface & sonic test 28 days Tue 3/12/24 Mon 30/12/24 Mon 30/12/24 50 Prepare & submit as-built record plan 14 days Tue 17/12/24 51 Submission of BA14 Tue 24/12/24 Mon 30/12/24 7 days 52 Completion of bored pile construction Mon 30/12/24 Mon 30/12/24 0 days 53 54 Sheet Pile Works 49 days Tue 12/11/24 Mon 30/12/24 55 Plant mobilization Tue 12/11/24 Mon 25/11/24 14 days 56 Delivery of sheet pile material 14 days Tue 12/11/24 Mon 25/11/24 57 Installation of sheet pile (approx. 430 piles) (2 rigs) Tue 26/11/24 Fri 27/12/24 32 days Tue 24/12/24 58 Prepare & submit as-built record plan 7 days Mon 30/12/24 59 Submission of BA14 7 days Tue 24/12/24 Mon 30/12/24 60 Completion of sheet pile works 0 days Mon 30/12/24 Mon 30/12/24 61 62 Bored Pile Testing 32 days Mon 13/1/25 Fri 14/2/25 63 Milestone for BD's selection of pile for concrete full core test 0 days Mon 13/1/25 Mon 13/1/25 64 Plant mobilization 7 days Tue 14/1/25 Mon 20/1/25 65 Concrete full core test 15 days Tue 21/1/25 Tue 4/2/25 66 Laboratory testing for concrete core 10 days Wed 5/2/25 Fri 14/2/25 67 Fri 14/2/25 Completion of bored pile testing 0 days Fri 14/2/25 68 Fri 28/2/25 69 Wed 15/1/25 Remaining Works 45 days 70 Demobiliztion for bored pile & sheet pile plants 21 days Wed 15/1/25 Tue 4/2/25 Demobilization for drilling rigs after completion of concrete full core testing 71 7 days Wed 5/2/25 Tue 11/2/25 72 17 days Wed 12/2/25 Fri 28/2/25 Site clearance 73 Fri 28/2/25 Fri 28/2/25 Completion of remaining works 0 days 74 75 Completion of construction works Fri 28/2/25 Fri 28/2/25 0 days 77 Contract completion 0 days Fri 28/2/25 Fri 28/2/25

Page 1

Master Programme

Summary

#### Demolition/ Construciton Waste Reduction

Project: Lamma Power Station Extension Foundation Works for Unit L13

Type of Works: Foundation works

Record by: Sunley Engineering & Construction Co., Ltd.

Year of Record: 2024 to 2025

Objective: Encourage best practices in the management of waste, including sorting, recycling and disposal of demolition/ construction waste.

#### Monthly Waste Flow Table

Month	Total	Total		Actual C	uantities o	f Inert C&D	Materials	Generated	Monthly		Actua	Quantities	of C&D M	aterials Ge	enerated M	onthly	Remarks
	Quantity Generated	Quantity Generated	Exca	vated Mate	erials		Non-ex	cavated M	aterials		Metals	Metals	Paper /	Plastics	Chemical	Other,	
	Generateu		Disposed in Public Fill	Disposed in Sorting Facilities	Others (e.g Reused in the Contract / Other Projects)	Broken Concrete or Constructio n Waste Collected by Recycled	Reused in the Contract	Reused in other Projects	Disposed in Public Fill	Disposed in Sorting Facilities	(steel bar / metal strip) <sup>(1)</sup>	(aluminum can) <sup>(1)</sup>	cardboard packaging (1)	(1) & (4)	waste (wasted lubricant oil/ oil container)	e.g. general refuse	
	(in '000kg)	(in '000kg)	(in '000kg)	(in '000kg)	(in '000kg)	(in '000kg)	(in '000kg)	(in '000kg)	(in '000kg)	(in '000kg)	(in '000kg)	(in '000kg)	(in '000kg)	(in '000kg)	(in '000kg)	(in '000kg)	
	a1	a2	b	b	b	С	d	е	f	g	h	i	j	k	I	m	
Dec-23	0.00	0.00	0.00	0.00	0.00	0.00	0.00	0.00	0.00	0.00	0.00	0.00	0.00	0.00	0.00	0.00	
Jan-24	0.00	0.00	0.00	0.00	0.00	0.00	0.00	0.00	0.00	0.00	0.00	0.00	0.00	0.00	0.00	0.00	
Feb-24	0.00	0.00	0.00	0.00	0.00	0.00	0.00	0.00	0.00	0.00	0.00	0.00	0.00	0.00	0.00	0.00	
Mar-24	0.00	0.00	0.00	0.00	0.00	0.00	0.00	0.00	0.00	0.00	0.00	0.00	0.00	0.00	0.00	0.00	
Apr-24	8328.84	0.00	8328.84	0.00	0.00	0.00	0.00	0.00	0.00	0.00	0.00	0.00	0.00	0.00	0.00	0.00	
May-24	9143.91	0.00	9143.91	0.00	0.00	0.00	0.00	0.00	0.00	0.00	0.00	0.00	0.00	0.00	0.00	0.00	
Jun-24	9012.08	0.00	9012.08	0.00	0.00	0.00	0.00	0.00	0.00	0.00	0.00	0.00	0.00	0.00	0.00	0.00	
Jul-24	13185.82	0.00	13185.82	0.00	0.00	0.00	0.00	0.00	0.00	0.00	0.00	0.00	0.00	0.00	0.00	0.00	
Aug-24	13024.25	0.00	13024.25	0.00	0.00	0.00	0.00	0.00	0.00	0.00	0.00	0.00	0.00	0.00	0.00	0.00	
Sep-24	8993.86	0.00	8993.86	0.00	0.00	0.00	0.00	0.00	0.00	0.00	0.00	0.00	0.00	0.00	0.00	0.00	
Oct-24	5199.19	0.00	5199.19	0.00	0.00	0.00	0.00	0.00	0.00	0.00	0.00	0.00	0.00	0.00	0.00	0.00	
Nov-24	0.00	0.00	0.00	0.00	0.00	0.00	0.00	0.00	0.00	0.00	0.00	0.00	0.00	0.00	0.00	0.00	
Dec-24	5411.28	0.00	5411.28	0.00	0.00	0.00	0.00	0.00	0.00	0.00	0.00	0.00	0.00	0.00	0.00	0.00	
Total	72299.23	0.00	72299.23	0.00	0.00	0.00	0.00	0.00	0.00	0.00	0.00	0.00	0.00	0.00	0.00	0.00	

Total C&D waste generated

Total C&D waste generated (excluding excavated materials)

Total recycled C&D waste

% of recycled C&D waste

72299.23 tonne 0.00 tonne

a1=b+c+d+e+f+g+h+i+j+k+l+m a2=c+d+e+f+g+h+i+j+k+l+m

0.0 tonne

a3=c+d+e+h+i+j+k a4=a3/a2 x 100%

Notes: (1) Metal, paper & plastic were collected by recycler.

- (2) The performance target of waste recycling are specified in the Contract.
- (3) The waste flow table shall also include C&D materials that are specified in the Contract to be imported for use at the Site.
- (4) Plastics refer to plastic bottles/ containers, plastic/ foam from packaging material.
- (5) Broken concrete for recycling into aggregates.
- (6) Excavated materials/waste will NOT be considered as part of construction waste. It should be excluded in the calculation.
- (7) Disposal of inert waste to public fill or sorting facilities will NOT be considered as recycled waste.